

School #4

District: CLIFTON CITY School Identification: Targeted Support

County: PASSAIC Targeted Subgroup White

Team: NA CDS: 310900110

# Annual School Planning 2022-2023

#### **ASP Development Team Members**

Stakeholder Representative Title	Name	Comprehensive Analysis and Needs	Root Cause Analysis	Smart Goal Development	Signature	Date
Principal	Tracy Morigi	Yes	Yes	Yes		
Teacher	Lisa SmithLisa Smit	h				



Stakeholder Representative Title	Name	Comprehensive Analysis and Needs	Root Cause Analysis	Smart Goal Development	Signature	Date
Community Partnership/WPUNJ/	Darleen Rankin	Yes	Yes	Yes		
Parent/ HSA	Sabrina Wellins	Yes	Yes	Yes		
Parent/ Community City Council	Rosemary Pino	No	No	Yes		

Page 2 of 52



# ASP Development Team Meetings

Date	Topic	Agenda Uploaded	Minutes Uploaded
05/24/2022	Comprehensive Data Analysis and Needs Assessment	No	No
06/03/2022	Smart Goal Development	No	No
06/07/2022	Smart Goal Development	No	No

## Evaluation of Prior Year Interventions and Data Analysis



#### PRIOR YEAR INTERVENTIONS

Do you plan

intervention?

to continue

with this

Do you have

evidence this

was effective?

intervention

Measurable Outcomes (state the data

that supports the continuation of this

intervention)

Analysis of Key Interventions	Content Area	Target Populations	Was this key interventio n implemente d as planned?
William Paterson Professional Development Network	All subject areas		



	STUDENT ACHIEVEMENT								
Data Source	Factors to Consider	Prepopulated Data	Your Data (Provide any additional data	Observations / Trends					
NJSLA Proficiency*	Consider comparing previous year's and current year's NJSLA results in the noted subject areas. <a achievem="" education="" ent="" gov="" href="http://www.nj." schools="" target="_blank">Link</a> to website with access to reports.		Due to the NJDOE's 2021 ESSA State Plan Addendum and the suspension of NJSLA State Assessments in FY 21, this area will remain blank.	Not Applicable					
Science*	NJSLA Science Homepage, https://measinc-nj-science.com/		Due to the NJDOE's 2021 ESSA State Plan Addendum and the suspension of NJSLA State Assessments in FY 21, this area will remain blank.						



Data Source	Factors to Consider	• •			Your Data (Provide any additional data	Observations / Trends
		Student Group	ELA	Math		



Data	Factors to Consider	Prepopulated Data	
Source			



Data Source	Factors to Consider						Your Data (Provide any additional data	Observations / Trends
		Grade	Cycle 1	Cyclle 2	Cycle 3	Cycle 4		
		12	0%	0%				



Data Source	Factors to Consider	Prepopulated Data					Your Data (Provide any additional data	Observations / Trends
		Grade	Cycle 1	Cycle 2	Cycle 3	Cycle 4		
		10	0%	0%	0%	0%		
		11	0%	0%	0%	0%		
		12	0%	0%	0%	0%		



Data Source	Factors to Consider	Prepopu	lated Data				Your Data (Provide any additional data	Observations Trends
Benchmark Assessment	Please share results of analysis of % passing, including YTD	Grade	Cycle 1	Cycle 2	Cycle 3	Cycle 4		
(Proficiency) ELA Rates*	analysis by grades and subgroups. *Identify patterns by grade/subgroups *Identify patterns by chronic absenteeism *Identify patterns by students with chronic disciplinary infractions	K	11%	55%	78%			



Data Source	Factors to Consider	Prepopulated Data		Your Data (Provide any additional data	Observations / Trends
English Language	Student progress to English Language Proficiency (Grades K-	Percent of English Learners Making Expected Growth to	-2%		
Proficiency (ELP)*	12).				



	CLIMATE & CULTURE							
Data Source	Factors to Consider	Prepopulated Data		Your Data (Provide any additional data	Observations / Trends			
Enrollment*	Number of students enrolled in your building *Identify overall enrollment trends	Overall YTD Student Enrollment Average	159	consistent				
	*Identify enrollment by grade and subgroup	Subgroup 1 YTD Student Enrollment Average	0					
		Subgroup 2 YTD Student Enrollment Average	0					
Attendance Rate (Students)*	ate for students in your building	Overall YTD Student Attendance Average	92.19%					
		Subgroup 1 YTD Student	0.00%					
		Subgroup 2 YTD Student Attendance Average	0.00%					



Data Source	Factors to Consider	Prepopulated Data	Your Data (Provide any	Observations / Trends
			additional data	

Chronic Absenteeism



Data Source	Factors to Consider	Prepopulated Data	Your Data (Provide any additional data	Observations / Trends
Climate &	Results from surveys			
Culture	*Identify staff satisfaction and			
Surveys	support			
	*Identify perception of the			
	environment			
	*Identify perceptions of			
	students			
	*Identify perceptions of family			



	COLLEGE & CAREER READINESS						
Data Source	Factors to Consider	Prepopulated Data			Your Data (Provide any additional data	Observations / Trends	
Graduation Cohort (HS ONLY)	What interventions are	Student Group	5 Year Rate	4 Year Rate			
	in place for students at risk? Examples of what	Schoolwide					
	could cause a student to be at	White					
	risk: * under credited * chronically	Hispanic					
	* chronically absent * frequent	Black or African American					
	suspension (* - Data	Asian, Native Hawaiian, or Pacific Islander					
	suppressed)	American Indian or Alaska Native					
		Two or More Races					
		Economically Disadvantaged Students					
		Students with Disabilities					
		English Learners					
		Homeless Students					
		Students in Foster Care					



Data Source	Factors to Consider	Prepopulated Data	Your Data (Provide any additional data	Observations / Trends
Post-Secondary Rates	% of students that enroll in post-secondary institution.			
College Readiness Test Participation				



	E	EVALUATION INFO	RMATION		
Data Source	Factors to Consider	Your Data (Prepop where Possible)	ulated	Your Data (Provide only additional data	Observations / Trends
Observations	Teacher practice as measured on state-approved teacher practice instrument *Identify % of teachers on CAP in	Evaluation framework	The Danielson Framewor k		
	the previous school year *Identify instructional trends	Observation Waiver?	No		
	*Identify professional development needs	# Teachers to Evaluate	13		
		# Non-tenure teachers (years 1 & 2)	6		
		# Non-tenure teachers (years 3 & 4)	1		
		# Teachers on CAP	0		
		# Teachers receiving mSGP	0		
		Observations	Total		
		# Scheduled	33		
		# Completed	27		
		# Highly Effective	2		
		# Effective	25		



Data Source	Factors to Consider	Your Data (Prepopulated where Possible)		Your Data (Provide only additional data	Observations / Trends
		Observations	Total		
		# Partially Effective	0		
		# Ineffective	0		



< Other Indicators - NO DATA >



## Process Questions and Growth and Reflection Tool

Component	Indica Level		Descriptor	Overall Strengths Summary	Areas of Focus Summary					
Standards, Student Learning Objectives	1	А	3-Developing	Pacing guides and district curriculum are closely aligned to state standards and are	_					
(SLOs), and Effective Instruction	2	А	4-Sustaining	developed to promote student success.  Content supervisors provide staff with a variety of resources and tools to effectively						
	3	А	4-Sustaining							
	4	А	3-Developing	implement curriculum. District coaching staff provide both in class support as well as						
	5	А	3-Developing	professional development opportunities.  Intervention teachers are used to provide in class and pull out support in both ELA and Math.						



escriptor	Overall Strengths Summary	Areas of Focus Summary	
4-Sustaining			
-Sustaining			
Developing			
staining			
taining8			
	-		





# Priority Performance Needs and Root Cause Analysis

Area of Focus for SMART Goals	Priority Performance Need	Possible Root Causes (Based upon the CNA and data analysis, what factors are most likely to have contributed to this	Targeted Subgroup (s)	Strategies to Address Challenge (What does the root cause imply for next steps in improvement planning?)
		likely to have contributed to this		piaritilig: )




	2022-2023						
Area of Focus for SMART Goals	Priority Performance Need	Possible Root Causes (Based upon the CNA and data analysis, what factors are most likely to have contributed to this	Targeted Subgroup (s)	Strategies to Address Challenge (What does the root cause imply for next steps in improvement planning?)			
Curriculum and Standards	Review of benchmark data reveals insufficient progress in the number of students performing in the "approaching", "meeting", or "exceeding" assessment range on district benchmarks.  Review of data from the last NJSLA testing year (2018-19) reveals insufficient progress in the number of students performing in Level 4 and Level 5 of NJSLA.	Student weakness in the standards of Reading Literature, reading informational, Reading Foundation and Language (vocabulary) lead to deficient application and understanding from grade to grade.  Lack of parent involvement and language barriers continue to possible factors as well.	White	1 Embedded Coaching and High-Quality Professional Development in the priority standard areas to make certain a consistent implementation of instructional practice across grade level and subgroups, specific to the deficiencies on the Model Benchmark Assessments.  2 Implement multiple research-based ELA strategies and			



	2022-2023					
Area of Focus for SMART Goals	Priority Performance Need	Possible Root Causes (Based upon the CNA and data analysis, what factors are most likely to have contributed to this	Targeted Subgroup (s)		Strategies to Address Challenge (What does the root cause imply for next steps in improvement planning?)	
Curriculum and Standards	Review of benchmark data reveals insufficient progress in the number of students performing in the "approaching", "meeting", or "exceeding" assessment range on district benchmarks.  Review of data from the last NJSLA testing year reveals insufficient progress in the number of students performing in Level 4 and Level 5 of NJSLA.	There is a marked drop off in results between the grade spans of K-2 and 3-5. This is particularly prevalent in grades 4 and 5. Based on the data, students are not mastering or retaining standards and concepts from the lower grades. Review stations, spiral review of content, application type problems, and fluency practice are essential to make sure students master mathematics content.  Lack of parent involvement and language barriers continue to possible factors as well.	white	2	Embedded Coaching and High-Quality Professional Development in the priority standard areas to make certain a consistent implementation of instructional practice across grade level and subgroups, specific to the deficiencies on the Model Benchmark Assessments  Targeted instructional practice for small group instruction to reinforce taught skills and ensure adequate growth. Review stations, spiral review of content, application type problems, and fluency practice are essential to make sure students master mathematics content. Study Island assignments geared to student learning needs.  Monthly PLCs to review student data (benchmarks, Study Island Reports, Topic Tests) in order to identify strengths, challenges, and grade level patterns to	
					modify instruction.	

School #4 (ID 12296) CLIFTON CITY 09/22/2022 Page 28 of 52





Area of Focus for SMART Goals	Priority Performance Need	Possible Root Causes (Based upon the CNA and data analysis, what factors are most likely to have contributed to this	Targeted Subgroup (s)	(WI	ategies to Address Challenge hat does the root cause imply r next steps in improvement planning?)	
Climate and Culture, including Social and Emotional Learning	Chronic absenteeism has steadily improved; however consistent attendance continues to impact our target subgroup. Inconsistent attendance has an impact on academics and student assessment.	Language barriers and demographic challenges continue to affect parental involvement.  Daily attendance has a significant impact on student learners.	White	de Un 2 PB coi	entinued professional evelopment and support for the niversal Team.  BSIS Universal Team will entinue to enhance and plement "Be a School 4 STAR"	
				3 De mo inv act pa are stu	evelopment of modalities to obtivate and encourage parental volvement with school tivities. Develop and host urent workshops to address the eas of basic skills remediation, and how to assist the daily homework.	

School #4 (ID 12296) CLIFTON CITY

09/22/2022 Page 30 of 52



#### **SMART Goal 1**

By June 2023, an increase in student mastery of reading literature and reading informational text by providing targeted strategy instruction in daily reading groups, as measured by STAR Reading Assessment with moderate growth of +60 scaled score points for General Education Students, +50 scaled score points for ESL Students and +40 for Special Education Students will be achieved.

**Priority Performance** 

Review of benchmark data reveals insufficient progress in the number of students performing in the "approaching", "meeting", or "exceeding" assessment range on district benchmarks.

Review of data from the last NJSLA testing year (2018-19) reveals insufficient progress in the number of students performing in Level 4 and Level 5 of NJSLA.

Strategy 1:

Embedded Coaching and High-Quality Professional Development in the priority standard areas to make certain a consistent implementation of instructional practice across grade level and subgroups, specific to the deficiencies on the Model Benchmark Assessments.

Strategy 2:

Implement multiple research-based ELA strategies and interventions to tier support and remediation for students who scored between Level 2 (Partially Met) and Level 3 (Approaching) on the (2018) NJSLA language arts Assessment.

Strategy 3:

Monitor student progress with interim STAR assessment of students (data to measure growth and inform flexible grouping as well as after school and Saturday programs) by October 15, December 19, April 10 and June 15. Assess progress after each STAR implementation, share data with SINI committee, adjust program as needed (6.2)

**Target Population:** 

White



#### Interim Goals

SMART Goal 1

	nterim Goal	Source(s) of Evidence
Cycle		
te H	Professional Development in the priority standards (RL, RI, RF, L), a review of seacher schedules to ensure correct instructional time is delivered, Vertical and Horizontal Articulation. Star and Benchmark Assessments will be administered and both formal and information observations will take place.	Reflective feedback from staff, administration, and reading coach. Admin walk throughs will provide staff with immediate feedback. STAR and benchmark assessment data will be reviewed by SINI & Data team.

Feb 15



# Action Steps

Step Numbe	Strategy	Action Steps	Start Date	End Date	Assigned To
1	Use UDL strategies and implement student choice in class to meet individual needs of student learners and increase differentiated strategies.		9/8/22	11/15/22	
1	1	Develop lesson plans that align to NJSLS and lead to effective instruction of ELA.	9/8/22	11/15/22	
1	3	Administer STAR Placement Assessment. Review student data during PLCs with administration and ASP team. Develop small group instruction stations based on instructional needs.	9/8/22	11/15/22	
2	2	Develop lesson plans that align to NJSLS and lead to effective instruction of ELA.	9/8/22	11/15/22	
2	3	Two PLC meetings per grade level to review student progress. Analyze benchmark assessments, STAR data, and AR/myOn reports.	9/8/22	11/15/22	
2	1	Administrative walk throughs. Administration will provide immediate and constructive feedback.	9/8/22	11/15/22	
3	2	Guided reading groups at least 3 times a week. Skills and concepts for each group depend on student level and need.	9/8/22	1	





Correspondin g Action Step	Resource / Description	Funding Category / Object Code	Funding Requested	Funding Source
3	Teacher Benefits- BSI	SUPPORT SERVICES - Personnel Services - Employee Benefits / 200-200	\$27,097	Federal Title I (Intervention Reserve)
3	Teacher Benefits- BSI	SUPPORT SERVICES - Personnel Services - Employee Benefits / 200-200	\$27,097	Federal Title I (Intervention Reserve)
3	Job-Embeded Coaching Support PIR	SUPPORT SERVICES - Purchased Professional & Technical Services / 200-300	\$5,000	SIA

#### Interim Goals

SMART Goal 2



End of Cycle	Interim Goal	Source(s) of Evidence
Nov 15	All staff will receive professional development on differentiated strategies and small group targeted instruction. Math coach will provide targeted professional development for each grade level. Results of placement test will be used to create small groups in order to differentiate instruction effectively.	Reflective feedback from staff, administration, and math coach. Placement test data will be documented and reviewed in LinkIt. Admin walk throughs will provide staff with immediate feedback.
Feb 15	Both formal and informal observations will take place by administration.  Continued professional development in the priority areas including one-to-one coaching cycles to solidify instructional mechanisms and a LinkIt Data review with Supervisor of Math. Staff will meet during monthly PLC's to review data, identify trends/patterns, and create goals for small group instruction.  Benchmark assessments will be administered and both formal and informal observations will take place.	Admin walk throughs and observations will provide staff with immediate feedback. District benchmark tests and data reports will show student progress and challenges. PLC agendas will be submitted following meeting date for admin review.
Apr 15:	Teachers will monitor and collect benchmark data, topic tests, & study island reports on a biweekly basis to be submitted in conjunction with planbooks for administrative and I&RS team review. Data team will review student progress, identifying strengths, challenges, and patterns.	Data analysis in LinkIt of student benchmarks, as well as topic topics and Study Island Reports.  Monthly Data & I&RS team meetings will identify trends and patterns based on data recorded in LinkIT.
Jul 1	By June 2023, students in a grade level will increase content mastery of mathematics as a result of hands-on standards-based instruction and small group targeted intervention as measured by at least 15% overall student growth increase from placement test to the 3rd marking period quarterly.	Data analysis of student Post Test assessment.

## Action Steps

### SMART Goal 2

Step Numbe	Strategy	Action Steps	Start Date	End Date	Assigned To
1	2	Develop lesson plans that are aligned to NJSLS and lead to effective instruction of mathematics.	9/8/22	11/15/22	
1	3	Assign BSI instructor to grades k-5. Small group, targeted instruction with BSI teacher.	9/8/22	11/15/22	

School #4 (ID 12296) CLIFTON CITY



# **Budget Items**

Correspondin	Resource / Description	Funding Category /	Funding	Funding Source
g Action Step		Object Code	Requested	



Correspondin g Action Step	Resource / Description	Funding Category / Object Code	Funding Requested	Funding Source
1	Teacher Benefits- BSI	SUPPORT SERVICES - Personnel Services -		



## **SMART Goal 3**

By June 2023, 85% of identified teachers will be rated Effective or Highly Effective in Domain 3C as a result of strengthening differentiation of instruction strategies, increased rigor, and the implementation of UDL & SIOP throughout daily instruction.

Priority Performance Instructional time is not always utilized to its maximum potential due to the lack of rigor, differentiation of instruction, and level of

student engagement in the learning environment

Strategy 1: Continued use of UDL and SIOP in order to enhance differentiated instruction strategies.

Strategy 2: Targeted instructional practice for small group instruction to reinforce taught skills and ensure adequate growth. Review stations,

spiral review of content, application type problems, and fluency practice are essential to make sure students master mathematics

content. Study Island assignments geared to student learning needs.

Strategy 3: Continued professional development on using student data & assessments to identify instructional needs, plan and drive

instruction.


Target Population: White

#### Interim Goals

**SMART Goal 3** 

End of Cycle	Interim Goal	Source(s) of Evidence
Nov 15	By November 2022, staff will receive continued professional development to support differentiated instruction strategies, UDL, and small group instruction. Benchmark assessments will be administered and both formal and informal observations will take place	Reflective feedback from staff, administration, and professional development instructors. Administrative walk throughs will provide immediate and constructive feedback.
Feb 15	By February 2023, staff will receive continued professional development to support best practices in the priority areas including one-to-one coaching cycles to solidify instructional mechanisms. Formal and informal observations will continue to take place.	Reflective feedback from staff, administration, and professional development instructors. Administrative walk throughs will provide immediate and constructive feedback.

School #4 (ID 12296) CLIFTON CITY





Step Numbe	Strategy	Action Steps	Start Date	End Date	Assigned To
3	3	Continue to support teachers on the differentiated process and best practices to increase the level of student engagement in language arts.	11/15/22	2/15/23	
3	2	Weekly review of student data reports, BSI and I&RS teams will continue to analyze data in order to develop groups for small group instruction.		11/15/22	
4	3	Data analysis review with BSI team and I&RS committee.			

< SMART Goal 3 - Budget Items: NO DATA >



## **SMART Goal 4**

By June 2023 PBSIS, ("Be a School 4 STAR") will continue to enhance school climate and culture and ultimately continue to decrease our chronic absenteeism percentage.

Priority Performance Chronic absenteeism has steadily improved; however consistent attendance continues to impact our target subgroup. Inconsistent

attendance has an impact on academics and student assessment.

Strategy 1: Continued professional development and support for the Universal Team.

Strategy 2: PBSIS Universal Team will continue to enhance and implement "Be a School 4 STAR"

Strategy 3: Development of modalities to motivate and encourage parental involvement with school activities. Develop and host parent

workshops to address the areas of basic skills remediation, study habits, and how to assist with daily homework.


Target Population: White

#### Interim Goals

**SMART Goal 4** 

End of Cycle	Interim Goal	Source(s) of Evidence
Nov 15	By November 2022 the PBSIS universal team will provide lessons to reinforce "Be a School 4 STAR." Lessons will be designed to teach behavior expectations for designated areas throughout the building. Students will be encouraged to make Smart Choices, be thoughtful, ambitious, and respectful. Anm0nister student and parent surveys.	PBSIS implementation manual. Reflective feedback from staff, students and parents. Review survey results (students and staff).
Feb 15	By February 2023 the PBSIS universal team will host 2 STAR Rallies to reinforce STAR expectations.	Reflective feedback from staff, students, and parents. Review and analyze attendance reports.







Intervention Allocation) s Reserve)
-------------------------------------



Budget Category	Sub Category	Function & Object Code	State/Local Budget for School	Federal Title I (Priority / Focus Intervention s Reserve)	Federal Title I (School
--------------------	-----------------	------------------------------	-------------------------------------	---	-------------------------------

Intervent

# Overview of Total Title 1 Expenditures

	Federal Title 1 (Priority/Focus Interventions	Federal Title 1 (School Allocation) Total	Federal Title 1 (Reallocated Funds)	TOTAL
Included in SMART Goal Pages	\$459,261	\$0	\$0	\$459,261
Other Title 1 Expenditures	\$0	\$0	\$0	\$0
Total	\$459,261	\$0	\$0	\$459,261

School #4 (ID 12296) CLIFTON CITY

09/22/2022 Page 49 of 52







The Annual School Plan (ASP) has been reviewed by designated district-level personnel to ensure all services and proposed uses of funds meet the statutory and regulatory requirements as stipulated under the Every Student Succeeds Act (ESSA) and 2 CFR Part 200.

Х

Χ

Certified By: Mike Ucci

Title: Business Administrator

Date: 07/27/2022



	The Annual School Plan (ASP) has been reviewed by the District CSA/designated district-level personnel to ensure all services and
Х	proposed uses of funds meet the statutory and regulatory requirements as stipulated under the Every Student Succeeds Act (ESSA) and

I certify that I have reviewed this school's ASP and ensure proposed funding in the ASP is aligned with the ESEA Consolidated application in EWEG and used to address the school's priority performance needs.

Certified By: Janina Kusielewicz

Title: Assistant Superintendent for Curriculum and Instruction

Date: 07/27/2022